

Board Agenda Compton Community College District

ORDER OF BUSINESS SPECIAL MEETING Wednesday, March 21, 2012

District Board Room 1111 E. Artesia Boulevard Compton, California 90221

2011-2012 Compton Community District Redistricting Public Hearing at 6:00 p.m.

Pursuant to Education Code Section 72129 and Government Code Section 54956, the Board of Trustees of the Compton Community College District will hold a Special Meeting on Wednesday, March 21, 2012, at 1111 East Artesia Blvd., Compton, California 90221, commencing at 6:00 p.m. in the District Board Room.

- I. Call to Order at 6:00 p.m.
- II. Roll Call Thomas E. Henry, Special Trustee Dr. Keith Curry, Interim CEO
- III. The Pledge of Allegiance
- IV. Approval of Open Session Agenda
- V. Requests to Address the Board of Trustees Agenda/Non-Agenda Matters
- VI. Presentations
 - a. Update from the Redistricting Committee
 - b. Compton Redistricting Presentation
- VII. Redistricting Public Hearing
- VIII. Information Items

Office of the Interim CEO

- a. Redistricting Action Plan -Information Item
- IX. Next regularly scheduled meeting date: April 17, 2012

Closed Session begins at 5:00 p.m. Open Session begins at 6:00 p.m.

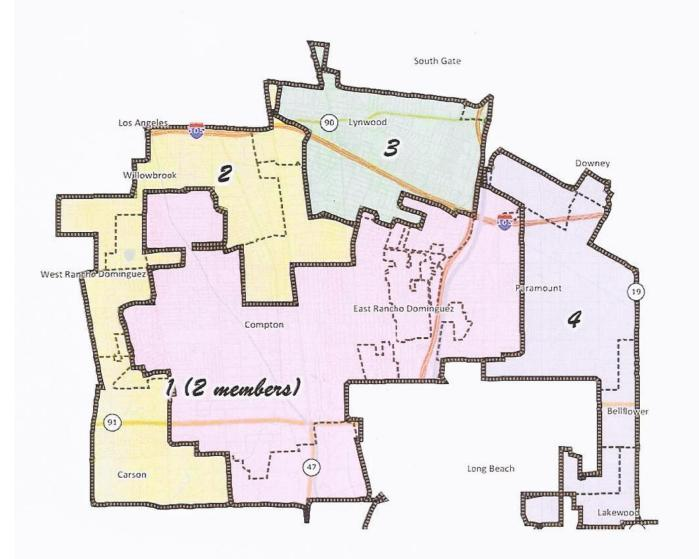
X. Adjournment

VII. PUBLIC HEARING – COMPTON COMMUNITY COLLEGE DISTRICT REDISTRICTING

It is recommended that the Special Trustee hold a public hearing on the proposed Compton Community College District Redistricting area maps.

The proposed maps for the new Compton Community College District Trustee Areas have been available since October 24, 2011 in the Office of the Interim CEO and on the district website, <u>http://district.compton.edu/district_information/district-redistricting.asp</u>

Current Compton Lines

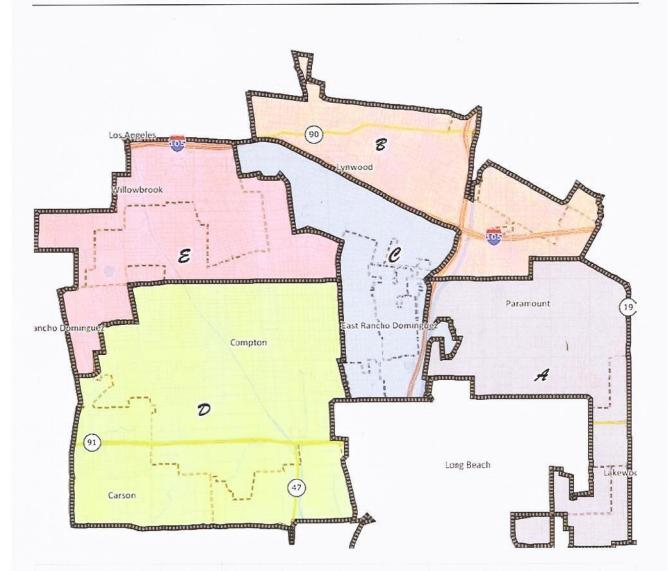


Current Populations								/	
	Population	Deviation	% Deviation	Black	%	Asian	%	Latino	%
COMPTON1 (two members)	121,048	(460)	0%	32,713	27%	780	1%	84,229	70%
COMPTON4	59,153	(1,601)	-3%	8,831	15%	3,454	6%	39,966	68%
COMPTON3	58,979	(1,775)	-3%	5,415	9%	419	1%	51,941	88%
COMPTON2	64,588	3,834	6%	22,108	34%	831	1%	39,876	62%

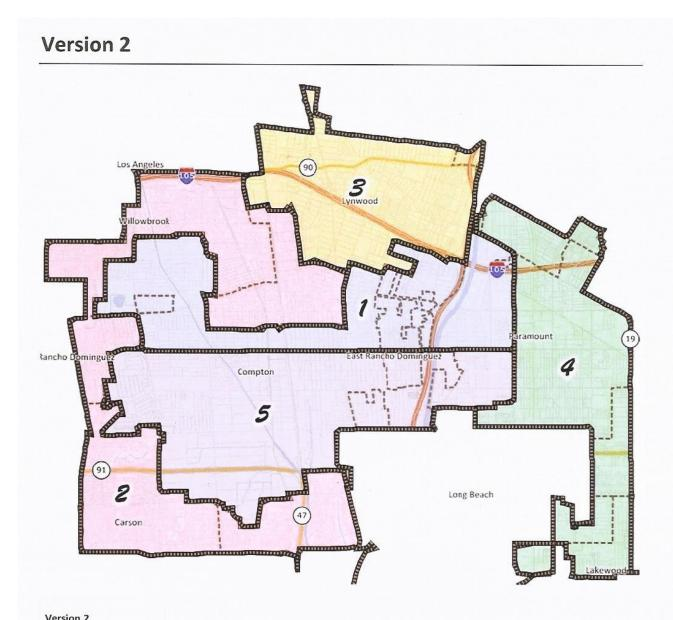
2005 - 2009 Citizen Voting Age Population (used in voting rights act cases)

	CVAP Population	Black CVAP	%	Asian CVAP	%	Latino CVAP	%
COMPTON1 (two members)	49,560	24,288	49%	273	1%	21,965	44%
COMPTON4	29,440	5,080	17%	2,023	7%	15,252	52%
COMPTON3	21,905	3,698	17%	233	1%	16,498	75%
COMPTON2	32,702	18,137	55%	452	1%	11,333	35%



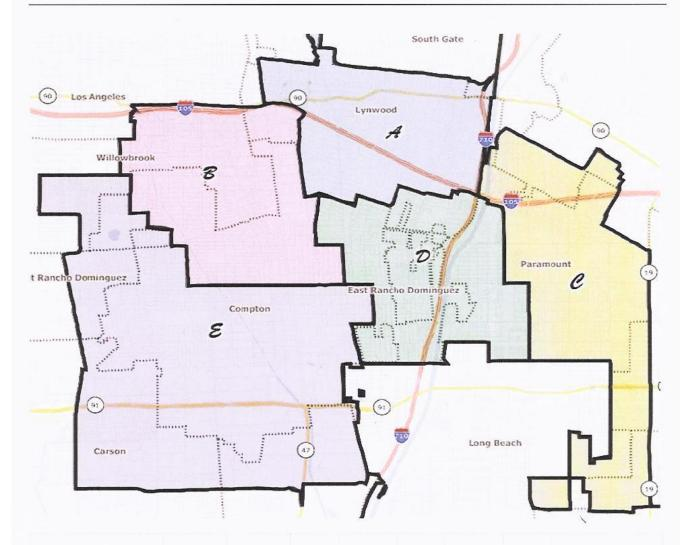


Version 1									
	Population	Deviation	% Deviation	Black	%	Asian	%	Latino	%
A	61,085	331	1%	9,666	16%	3,472	6%	41,553	68%
В	60,299	-455	-1%	4,540	8%	752	1%	52,688	87%
C	61,877	1,123	2%	10,481	17%	224	0%	49,631	80%
D	62,727	1,973	3%	24,691	39%	866	1%	34,948	56%
E	57,780	-2,974	-5%	19,748	34%	170	0%	37,206	64%
Citizen Voting A	ge Population								
				Black CVAP	%	Asian CVAP	%	Latino CVAP	%
A.				5,793	20%	1,899	7%	14,366	51%
В				2,418	10%	389	2%	18,541	78%
С				9,049	35%	148	1%	13,931	54%
D				18,168	61%	367	1%	9,260	31%
E				15,775	61%	178	1%	8,950	35%



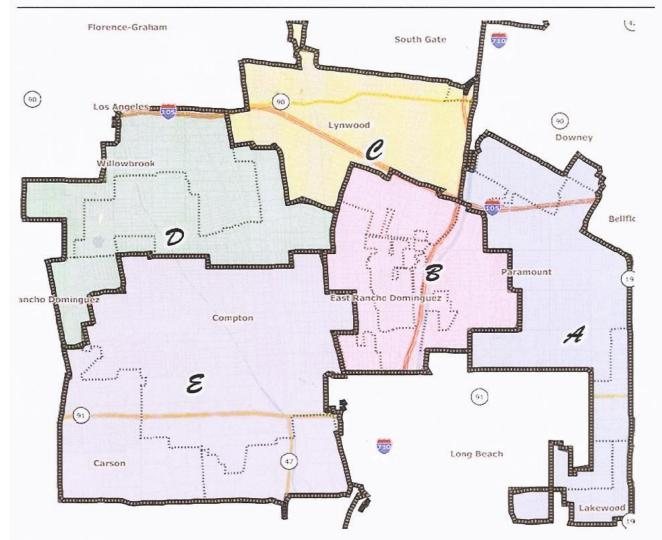
Version 2										
	Population	Deviation	% Deviation	Black	%	Asian	%	Latino	%	
A	61,085	331	1%	9,666	16%	3,472	6%	41,553	68%	
В	60,299	(455)	-1%	4,540	8%	752	1%	52,688	87%	
С	61,877	1,123	2%	10,481	17%	224	0%	49,631	80%	
D	62,727	1,973	3%	24,691	39%	866	1%	34,948	56%	
E	57,780	(2,974)	-5%	19,748	34%	170	0%	37,206	64%	
Citizen Voting Ag	ge Population									
	CVAP Population			Black CVAP	%	Asian CVAP	%	Latino CVAP	%	
A	30,762			5,793	20%	1,899	7%	14,366	51%	
В	21,675			2,418	10%	389	2%	18,541	78%	
С	24,832			9,049	35%	148	1%	13,931	54%	
D	• • 27,622			18,168	61%	367	1%	9,260	31%	
E	28,903			15,775	61%	178	1%	8,950	35%	

Version 3



Version 3									
	Population	Deviation	% Deviation	Black	%	Asian	%	Latino	%
A	60,904	57	0%	5,499	9%	424	1%	53,769	88%
В	60,166	-681	-1%	16,776	28%	161	0%	42,203	70%
С	62,272	1,425	2%	9,353	15%	3,494	6%	42,493	68%
D	59,955	-892	-1%	9,303	16%	527	1%	48,402	81%
E	60,941	94	0%	28,255	46%	878	1%	29,563	49%
Citizen Voting A	ge Population			Black CVAP	%	Asian CVAP	%	Latino CVAP	%
	ge Population			Black CVAP 3,685	<mark>%</mark> 17%	Asian CVAP 237	% 1%	Latino CVAP 16,931	% 76%
A	ge Population								
A B	ge Population			3,685	17%	237	1%	16,931	76%
Citizen Voting A	ge Population			3,685 14,137	17% 53%	237 121	1% 0%	16,931 10,559	76% 39%

Version 4



				a 1 1					
	Population	Deviation	% Deviation	Black	%	Asian	%	Latino	%
A	61,729	882	1%	8,891	14%	3,559	6%	42,182	68%
В	60,654	(193)	0%	9,711	16%	475	1%	48,844	81%
с	59,395	(1,452)	-2%	5,629	9%	412	1%	51,845	87%
D	61,747	900	1%	20,374	33%	175	0%	40,511	66%
E	60,677	(170)	0%	24,559	40%	863	1%	33,033	54%
citizen voting	Age Population CVAP Population			Black CVAP	%	Asian CVAP	%	Latino CVAP	%
A	30,762			5,106	17%	2,100	7%	16,116	52%
В	21,675			7,115	33%	81	0%	13,066	60%
с	24,832			4,613	19%	254	1%	17,471	70%
L.	27,622			16,698	60%	178	1%	9,700	35%
D	21,022								

VIII. INFORMATION ITEM

1. Office of the Interim CEO A. Redistricting Action Plan

A. REDISTRICTING ACTION PLAN – INFORMATION ITEM

It is recommended that the Special Trustee receive for information the Redistricting Action Plan.

REDISTRICTING ACTION PLAN

September 2011

1. Host Redistricting Workshops on September 14, 15, 16, 2011.

October 2011

- 1. Provide draft plans with options for Trustee Areas and ask for public input.
- 2. Post trustee areas with proposed boundaries outlined for public review online and make printed copies available in the Office of the Interim CEO.
- 3. Place advertisement in the local newspapers announcing the Redistricting November public hearing.

November 2011

- 1. Redistricting overview by Mapping Consultants at November 15, 2011 Board meeting.
- 2. Special Trustee holds first public hearing at November board meeting.
- 3. CEO establishes a Redistricting committee. The committee will gather input and provide the strengths and weakness of each map to the Special Trustee relative to the District boundaries.

December 2011

1. Deadline for potential applicants for the Redistricting committee to submit their resume and cover letter to the Interim CEO office.

January 2012

- 1. Special Trustee approves the names of individuals selected to the Redistricting committee at the January 2012 board meeting.
- 2. Redistricting committee holds first meeting to develop an outreach/information plan, with assistance from District staff.

February 2012

- 1. Redistricting Committee holds second meeting.
- 2. Place advertisement in the local newspapers announcing the Redistricting March public hearing.

March 2012

1. Special Trustee holds second public hearing at March 2012 board meeting.

April 2012

- 1. Redistricting committee holds third meeting and forwards the strengths and weakness of each of the proposed maps to the Special Trustee.
- 2. Redistricting committee strengths and weakness to each of the proposed maps are reviewed at the April 2012 board meeting.

May 2012

- 1. Special Trustee holds third public hearing at May board meeting
- 2. Special Trustee adopts, by resolution of ordinance, new Trustee election areas.
- 3. Submit waiver for Amending Trustee Elections to the Board of Governors for the July 2012 meeting.

July 2012

1. Receive approval from Board of Governors.

September 2012

1. Submit new Trustee Areas to the Los Angeles County Recorder's office.

November 2013

1. New Compton Community College District Trustee areas are effective for the November 2013 elections.